
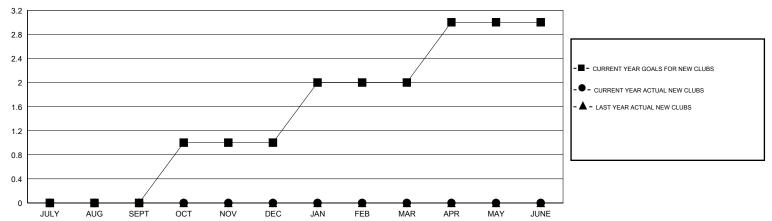
MONTHLY MEMBERSHIP PROGRESS REPORT

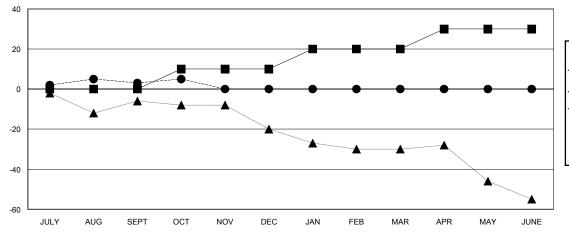
District 39 E



GOALS AND ACTUAL NEW CLUBS CUMULATIVE



GOALS AND ACTUAL MEMBERS CUMULATIVE



- WEWBER GROWTH NET GOAL	
- ● - MEMBER GROWTH ACTUAL	
- ▲ - LAST YEAR MEMBERSHIP ACTUAL	

Results as of: 10/31/2019

DROPPED CLUBS: 0	
DROPPED MEMBERS	
DECEASED	2
CLUB CANCELLED	0
OTHER	1
TOTAL	3

4 CLUBS OF 24 ADDED 1 OR MORE NEW MEMBERS	GENDER DISTRIBUTION	
	MALE	261 (60.42%)
	FEMALE	171 (39.58%)
	TOTAL FAMILY UNIT	MEMBERS

CLICK HERE FOR CUMULATIVE MEMBERSHIP DATA FAMILY MEMBERS PAYING HALF 143

76